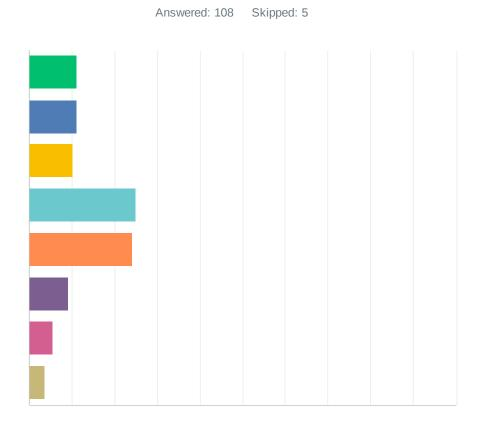
12.84/04

Q12 What was your annual salary/income (before taxes) in the first job you held after graduating from Wayland? This information will be used for statistical purposes only.



I did not seek full-time employment	11.11%	12
Less than \$25,000	11.11%	12
\$25,000 - \$34,999	10.19%	11
\$35,000 - \$49,999	25.00%	27
\$50,000 - \$74,999	24.07%	26
\$75,000 - \$99,999	9.26%	10
\$100,000 - \$149,999	5.56%	6
\$150,000 or more	3.70%	4
TOTAL		108

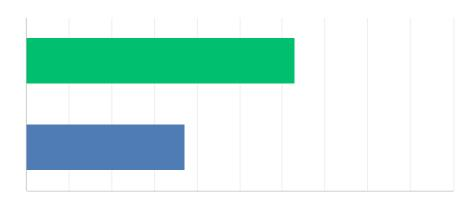
Q13 How long did it take you to find your first job after graduating from Wayland?

Answered: 109 Skipped: 4

	10.09%	11
	55.05%	60
	10.09%	11
	11.93%	13
	8.26%	9
	4.59%	5
TOTAL		109

Q14 Do you still have this same job? If you have been promoted, mark "no."

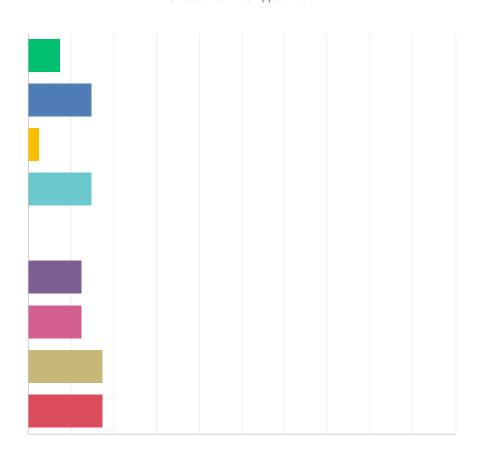




Yes	62.96%	68
No	37.04%	40
TOTAL		108

Q15 Which best describes your current job (including formal education)?

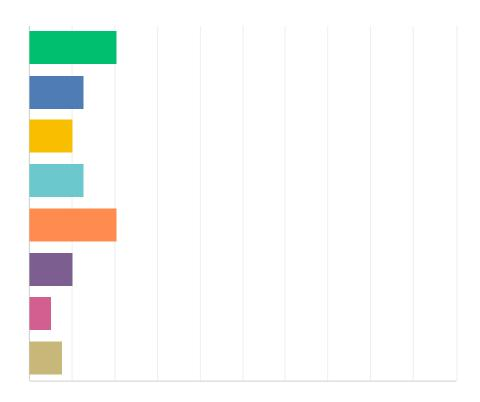
Answered: 40 Skipped: 73



	7.50%	3
	15.00%	6
	2.50%	1
	15.00%	6
	0.00%	0
	12.50%	5
	12.50%	5
	17.50%	7
	17.50%	7
TOTAL		40

Q16 What was your annual salary/income (before taxes) in your current job? This information will be used for statistical purposes only.

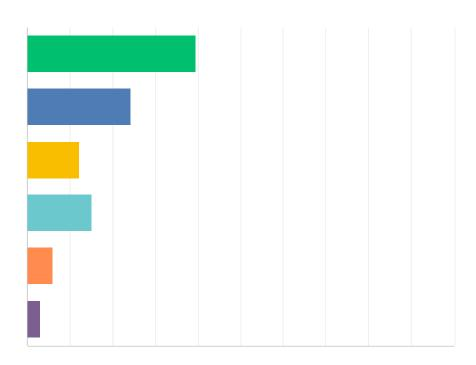




I did not seek full-time employment	20.51%	8
Less than \$25,000	12.82%	5
\$25,000 - \$34,999	10.26%	4
\$35,000 - \$49,999	12.82%	5
\$50,000 - \$74,999	20.51%	8
\$75,000 - \$99,999	10.26%	4
\$100,000 - \$149,999	5.13%	2
\$150,000 or more	7.69%	3
TOTAL		39

Q17 My current job is directly related to my academic major.





Strongly Agree	39.39%	13
Agree	24.24%	8
Neither Agree nor Disagree	12.12%	4
Disagree	15.15%	5
Strongly Disagree	6.06%	2
Not Applicable	3.03%	1
TOTAL		33

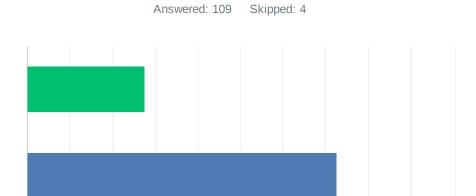
Q18 Wayland prepared me for my current employment.

Answered: 33 Skipped: 80

	33.33%	11
	30.30%	10
	18.18%	6
	15.15%	5
	0.00%	0
	3.03%	1
TOTAL		33

30.30%	10
33.33%	11
12.12%	4
15.15Đ4	

Q20 Did you continue your formal education after leaving Wayland?

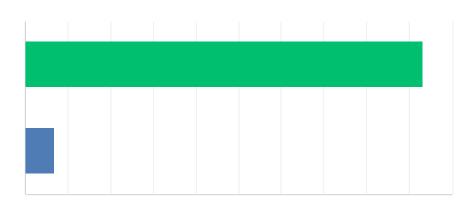


Yes	27.52%	30
No	72.48%	79
TOTAL		109

23.33%	7
3.33%	1
73.33%	22

Q24 Did your education at Wayland prepare you for additional education?





Yes	93.10%	27
No	6.90%	2
TOTAL		29